

# **LCP SNAPSEAM®**

Metal Roof & Wall Cladding System




Integrity In Partnership





### **FEATURE**

LCP SNAPSEAM® is an architectural panel featuring "Snap-Together" seam installation. This panel profile has an integral fastener strip attached with no clips required. LCP SNAPSEAM® panels are fixed through the fastener strips on the male rib, offering a quick installation and flexibility in design. Typical applications include roofing, walling, soffit and mansard. The panel is available in 25 or 38mm rib heights.



#### **EXCELLENT WATERTIGHT PROPERTIES**

- Excellent waterproof system due to snap-on seam within the sheet.
- ▶ Concealed fixings, no drilling through roof trays.
- ▶ All flashing details are both waterproof & aesthetically pleasina.

### **AESTHETICALLY PLEASING & COST EFFECTIVE**

- ► LCP SNAPSEAM® integral snap-on seam allows quick and easy installation. No fixing clips required as fixing is within the internal section of the panel.
- ▶ No mechanical seamer is required. But traditional standing seam appearance is maintained.
- ▶ Ideal flat pan widths 495mm cover width at 25mm rib height or 470mm cover width at 38mm rib height.
- ▶ With a variety of Clean COLORBOND® pre-painted steel finishes offering excellent gloss & long lasting beauty.
- Quick to install and ease of handling. An economical choice, particularly for wall cladding.
- Design flexibility allowing product to be used as pitched roof, wall, fascia & soffit.
- Striations (Pan Flutes) are optional for added aesthetic value.

### **GOOD STRUCTURAL CAPACITY**

- ▶ Concealed fixing on internal flange of sheet and integral snap-on seam provide a system that withstands high wind loads.
- ▶ 5 degrees minimum roof pitch (for more information, please refer to page 4, Technical Specification, section on Roof Pitch).

#### **GOOD THERMAL & ACOUSTIC PROPERTIES**

- ▶ The Clean COLORBOND® pre-painted steel and use of suitable insulation materials provide energy efficient roofing systems.
- ▶ When a steel roof is designed with an effective acoustic system, it provides good sound insulation for the building.

### **MATERIALS**

The strength and formability of steel makes it an ideal material for roof and wall panels. LCP SNAPSEAM® is a cold roll formed roof and wall cladding manufactured from high strength steel of G300 base material (300MPa minimum yield stress), with ZINCALUME® steel (Zinc & Aluminium alloy) coating, in accordance with AS 1397 and COLORBOND® pre-painted steel in accordance with AS 2728.

COLORBOND® pre-painted steel shall achieve CLASS '0' in accordance to BS 476 PART 6 & 7. The core material ZINCALUME® shall be non-combustible in accordance to BS 476 PART 4.

Also available in other materials and various finishes. For further information, please contact LCP Building Products Pte. Ltd.

### **ADVERSE CONDITIONS**

If LCP Building Products Pte. Ltd. range of roofing, walling or rainwater products are to be used within 1km of salt marine or industrial and unusually corrosive environments, please contact our Technical Department for advice.



### ARCHITECTURAL SPECIFICATION

The roofing and/or wall cladding metal sheets shall be 0.55mm BMT. LCP SNAPSEAM® produced by LCP Building Products Pte. Ltd., with rib height of 25mm at 495mm panel cover width, or rib height of 38mm at 470mm panel cover width. Other panel cover widths are available upon request. The sheets shall be installed using the integrated fastener strips at male rib-end in accordance to manufacturer's recommendations. The panels will be fixed to flat battens that are manufactured from 0.55mm BMT G300 Clean COLORBOND® steel or ZINCALUME® steel. The other option to support the panels is Z-batten or Top Hat supports which will be manufactured by LCP Building Products Pte. Ltd. using G300 galvanised material in 1.0mm or thicker. Alternatively, G500 or G550 can also be used, subject to enquiry. For more information, please contact LCP Building Products Pte. Ltd., Technical Department. The LCP SNAPSEAM® ribs must be snapped-on to complete the installation of the roof.

The sheeting material shall comply to Australian Standard AS 1397 with a minimum yield stress of 300MPa (Grade G300), metallic hot-dip coated with aluminium/zinc alloy comprising 55% aluminium, 43.5% zinc and 1.5% silicon. The minimum coating mass for the aluminium/zinc alloy coated steel shall be AZ 200 (200 g/m² minimum coating mass) as determined by Australia Standard AS 1397.

Wherever applicable, the installation of the metal sheets shall be in accordance to the "Installation code for metal roofing and wall cladding; Standard Australia SAA HB39-1997".

A minimum of 50mm shall be provided for projection into gutters. Flashings shall be supplied in compatible materials, as specified. Minimum cover of flashing shall be 150mm.

All sheeting shall be fixed in a workman like manner, leaving the job clean and weather-tight. All debris (nuts, screws, cuttings, filings etc.) shall be cleaned off daily.

### **COLOUR COATING OPTIONS**

Clean COLORBOND® pre-painted steel is resistant to dirt pick up and staining. The various categories of Clean COLORBOND® pre-painted steel finishes offer excellent gloss and long lasting life span to the roof and wall cladding.

The following Clean COLORBOND® pre-painted steel finishes are available:

- 1. Clean COLORBOND® Ultra Steel (Used for severe applications that require durability.)
- 2. Clean COLORBOND® XPD Steel (Used for moderate / severe applications that require premium durability.)
- 3. Clean COLORBOND® XPD Pearlescent Steel (Used for moderate / severe applications that require premium durability and a decorative alternative.)

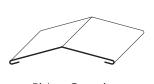
For appropriate coating option or other materials, please contact LCP Building Products Pte. Ltd.



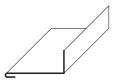


### **FLASHING DETAIL**


When designing the flashing, the seam system needs to be taken into account. The shape of the ribs affects how the flashing interface is designed and installed.



Ridge Capping



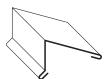
Apron Flashing



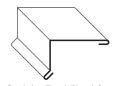
Valley Gutter



Eaves Flashing



High End Flashing



Gable End Flashing

Typical common flashings used. Full range of flashings is available.

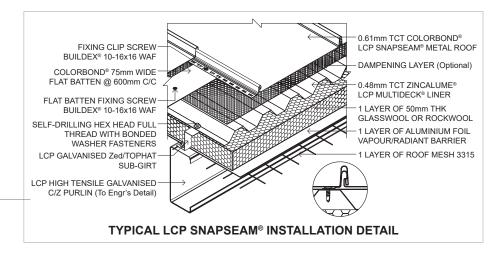
### LCP SNAPSEAM®

### TYPICAL ROOF

#### Note:

For other types of roof build-up, please contact LCP Building Products Pte. Ltd., Technical Department.

Applications requiring acoustic performance are also available upon request.






### LCP SNAPSEAM® FOR ROOF AND WALL

LCP SNAPSEAM® external roof system is available in 25mm and 38mm rib heights. The standard cover widths are 495mm or 470mm wide depending on design concept. Please contact LCP Building Products Pte. Ltd., Technical Department.

### **PANEL FIXING**

No fixing clips are required, as fixing is within the internal section of the panel. The strength of concealed fixing on internal fastener strip of panel and integral snap-on seam provide a system that withstand high wind loads and allowance for thermal movements.



### **OPTIONS**



### **SUPPORT BATTENS**

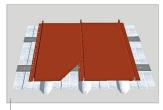
The battens are used as support for fastening the panels. These support battens can either be a flat, Z-shape, or top hat section depending on the depth of the roof and application of the internal liner.

### INTERNAL LINER STEEL DECK

The internal liner steel deck is the structural component that provides support and mounting surface for roof building materials. The deck will normally be a galvanised, ZINCALUME® steel (Zinc & Aluminium alloy) or Clean COLORBOND® pre-painted trapezoidal profile available at LCP Building Products Pte. Ltd. The internal liner can also be a perforated product, which is used for sound absorption.



**LCP MULTIDECK®** Liner



LCP LYCORRIB® 762 Liner



### **INSTALLATION PROCEDURE**

Depending on the thickness and density of insulation, there are 2 common system proposals.

If the insulation is not too dense, the Fibreglass insulation shall be sandwiched in between purlins and supported by either wire mesh and reinforced vapour barrier. LCP MULTIDECK® liner will be installed directly onto purlins, with the flat batten strips fastened to the top of the LCP MULTIDECK® liner. The dampening membrane is placed on top of the LCP MULTIDECK® liner before the concealed clips. Final roof sheets is secure to the system via the concealed clips.

When Mineral Wools of higher density is required, LCP MULTIDECK® is used as a supporting decking for the roofing system. Top Hat / Zed Sub-Girt must be installed to serve as an insulation spacer before placing the required insulation, radiant barrier/Aluminium foil and dampening membrane. The concealed clips are then installed on Top Hat / Zed Sub-Girt directly before securing the final roof sheets.

### **FOOT TRAFFIC**

When walking on LCP SNAPSEAM®, always wear clean, non-marking and flat rubber soled shoes. Avoid unnecessary foot traffic and walk on the flat of the panel at or near the supporting roof structural members as much as possible. Do not use the roof panel as a working platform.

### **COMPATIBILITY**


Lead flashings should not be used in conjunction with ZINCALUME® steel or Clean COLORBOND® pre-painted steel sheeting. Drainage from ZINCALUME® or Clean COLORBOND® pre-painted steel roofing (inert materials) should not be allowed to discharge onto galvanised rainwater components. Drainage from copper roofing should not be allowed to discharge onto ZINCALUME® steel, galvanised, Clean COLORBOND® pre-painted steel or aluminium rainwater components. Each of these combinations may lead to premature corrosion.



# LCP SNAPSEAM® THERMAL and ACOUSTIC SYSTEM

### **ACOUSTIC and THERMAL REQUIREMENTS**

LCP Building Products Pte. Ltd. can provide standard details for various Sound Transmission Class (STC) and Impact Isolation Class (IIC), if required. The thermal resistance will vary depending on the roof design and would have to be calculated by the designer, if required. Please consult LCP Building Products Pte. Ltd., Technical Department, for assistance with your roof design.



**BUILD-UP FOR STC** (SOUND TRANSMISSION CLASS) 56. TESTED IN **ACCORDANCE WITH ASTM E90 - 97** 

0.61mm TCT LCP SNAPSEAM® FIXING CLIP SCREW BUILDEX® 10-16x16 WAF 1 LAYER OF 1.5mm THK BITUMEN FELT 1.00mm THK GALV. 50mm Ht. Zed SUBGIRT LCP HIGH TENSILE GALV. Cee/Zed PURLIN 1 LAYER OF 12mm THK CEMENT BOARD

METAL ROOFING

1 LAYER OF 50mm THK ROCKWOOL, DENSITY 80kg/m<sup>3</sup> LCP 0.48mm TCT ZINCALUME® LCP LYCORRIB® 762 LINER 1 LAYER OF ALUMINIUM FOIL

RADIANT/VAPOUR BARRIER

## TECHNICAL SPECIFICATION

### **PROPERTIES**

| LCP SNAPSEAM® - Effective Cover Width Table |      |      |  |  |
|---|------|------|--|--|
| Rib Height (mm)                             | 25   | 38   |  |  |
| Effective Cover Width (mm)                  | 495  | 470  |  |  |
| Mass Per Unit Area (kg/m²)                  | 5.58 | 5.88 |  |  |

The allowable tolerance shall be ± 4mm. For other cover widths availability, please contact LCP Building Products Pte. Ltd., Technical Department.

### **PERFORMANCE**

| LCP SNAPSEAM® Permissible Wind Load Table |            |                  |                       |  |  |
|---|------------|------------------|-----------------------|--|--|
| Effective Cover Width                     | Rib Height | Fastener Spacing | Permissible Wind Load |  |  |
| 495mm                                     | 25mm       | 600mm            | 2.6KPa                |  |  |
| 470mm                                     | 38mm       | 600mm            | 2.6KPa                |  |  |

Note: The LCP MULTIDECK® or LCP LYCORRIB® 762 will be used as liner beneath the LCP SNAPSEAM®. The purlin spacing is to be in accordance with the loading recommended in the LCP Building Products Pte. Ltd. product catalogue for either LCP MULTIDECK® or LCP LYCORRIB® 762 profiles.

For maximum purlin spacing, contact LCP Building Products Pte. Ltd., Technical Department.

### THERMAL MOVEMENT

| LCP SNAPSEAM® Thermal Movement (For COLORBOND® Steel) |  |  |  |  |
|---|--|--|--|--|
| Rib Height  | Temperature Differential<br>(Degree Celsius) | Thermal Movement for Every Metre<br>Length of Roof |  |  |
|   | 30   | 0.3mm  |  |  |
| 25mm and 38mm   | 50   | 0.6mm  |  |  |
|   | 70   | 0.8mm  |  |  |

Please contact LCP Building Products Pte. Ltd., Technical Department for additional information on Thermal Movement of other materials.

### **ROOF PITCH**

| LCP SNAPSEAM® - Roof Pitch Characteristics |    |    |  |  |  |
|--|----|----|--|--|--|
| Rib Height (mm)                            | 25 | 38 |  |  |  |
| Minimum Pitch (Degrees)                    | 5  | 5  |  |  |  |

The water carrying capacity of LCP SNAPSEAM® roofing allows for a minimum slope of 5 degrees, subject to specific design factors. It is imperative that this minimum slope is adhered to all points of the roof to prevent ponding from occurring. If the roof slope is 7 to 5 degrees, a seglant must be installed over the male rib of the LCP SNAPSEAM® before snapping-in or a water proofing layer to be installed under the LCP SNAPSEAM®. For more information regarding minimum pitch, please contact LCP Building Products Pte. Ltd., Technical Department.

SPRUNG CURVE: LCP SNAPSEAM® can be sprung curve on site during installation. For sprung curve limit, please consult LCP Building Products Pte. Ltd., Technical Department.

# PROJECT REFERENCES



Row House @ Penaga Place



Private House @ Mackerrow Road



Private House @ Krismis Avenue

# MANUFACTURING and CONSTRUCTIC

### **ORDERING**

When ordering, please have the following information available to ensure a speedy processing of your requirements:

- Customer/Company name, address, phone number & fax
- Contact person name & phone number.
- Name of Product (e.g. LCP SNAPSEAM®) and material (e.g. G300 steel). Thickness of product (e.g. 0.61mm TCT).
- Coating or Colour (e.g. Clean COLORBOND®: Enduring White colour).
- Number/quantity and length of sheets (e.g. 10 pieces of 5 metres length per piece).
- Flashing style, quantity and colour.
- Delivery address (e.g. No. 10 Telok Kurau Lane, Singapore).
- Delivery date & preferred time.
- Site access (please specify whether current access to delivery location would permit entry by standard 12 metres length flat-bed trailers).
- Cranage requirement (please specify whether cranage will be required at site).

### **LENGTH**

The sheets are manufactured at LCP Building Products Pte. Ltd. factory or on construction site. The length of the sheet is a function of design requirements, geometry of the roof (i.e. curving or other factors), site conditions and workability, height of the rib and transportation constraints.

Lengths specified must be actual site measurements and not plan dimensions. The length should be measured accurately, and allowance should be made for clearance at the ridge (unless the sheet is continuous over the ridge) of normally around 50mm. At the eaves, allowed overhang into the gutter is not more than 50mm. Where a "step down" or expansion joint is incorporated into the roof, an allowance of not less than 300mm should be added. The tolerance of the length of product supplied is +0, -15mm.

### **FLASHING**

Standard flashings are readily available for use with LCP SNAPSEAM® roofing. LCP Building Products Pte. Ltd. will give design advice for flashing details and manufacture the required flashing.

### **DELIVERY**

Delivery can normally be made within 2 or 3 days, subject to the delivery location and material availability, or can be at a pre-arranged date and time. Please assist us to provide undamaged product by ensuring that suitable arrangements have been made for truck unloading. When lifting sheeting by crane, care should be taken to ensure that the load is spread to prevent sheeting damage. Where a crane is not available, sufficient labour must be supplied to assist in manual unloading.

### **HANDLING**

LCP SNAPSEAM® (especially Clean COLORBOND®) should be handled with care at all times to preserve the quality of the finish. Packs should always be kept dry and stored above ground level whilst on site. If however the sheets have become wet then they should be separated, wiped and placed in the open to aid in drying.

### **FASTENERS**

All fasteners should conform to AS 3566 and be compatible with the roofing material used. The fastener of the roof clip to support the standing seam is Buildex 10-16 × 16 WAF. The flat shape of the screw head is very important, as a high head will puncture the flat pan of the roof sheet.

### **CUTTING**

Sheeting can be cut, where necessary, by means of metal snips or electric nibbler. The use of cutting discs should be avoided but if it is used, the Clean COLORBOND® pre-painted steel sheeting should be placed downwards, or carefully shielded, to minimize the risk of hot filings embedding in the painted surface.

### **CLEAN UP**

Ensure that all debris, nails, rivets, screws, rags, and especially filings & particles from cutting or drilling, are carefully cleared from the surface after each day's work or premature corrosion could occur.

### **OIL CANNING**

As in all flat pan-roofing profiles, the flat surfaces of the metal sheets may exhibit some degree of undulation known as "oil canning". The extent and degree of oil canning will generally depend on factors such as width of the flat pan, the radius of the curved roof, variations in level of the purlins or batten supports, etc. Please note the oil canning is regarded as an inherent characteristic, not a defect of flat pan roofing profiles. As such, oil canning of LCP SNAPSEAM®, if present, shall not form the basis of product rejection by the end-user.

### **PAN FLUTE**

The flat pan of the LCP SNAPSEAM® can be strengthened by the addition of either 1 or 2 flutes in the pan. The flute will help reduce the oil canning, strengthen the pan if it is trafficked, and provide a linear feature in the panel. The positions can be varied. By placing the flutes at the 1/3 point across the pan you can get the best results. The minimum centre to centre of the two flutes is 175mm and the minimum distance from each rib is 52mm. The width of the flute is 25mm and the height is 1mm. For further information, please contact the LCP Building Products Pte. Ltd., Technical Department.

IMPORTANT NOTE: The information published in this brochure is as far as possible accurate at the date of publication, however, prior to application in a particular situation, LCP Building Products Pte. Ltd. recommends that you obtain qualified expert advice confirming the suitability of product(s) in question for the application proposed. While LCP Building Products Pte. Ltd. accepts its legal obligations, be aware however that to the extent permitted by law, LCP Building Products Pte. Ltd. disclaims all liability (including liability for negligence) for all losses and damages resulting from the use of the information provided in this brochure.



LCP BUILDING PRODUCTS PTE. LTD.

No. 6 Gul Circle, Singapore 629562

Tel: (65) 6865-1550 Email: lcp@lcp.sg

Fax: (65) 6861-4218 website: www.lcp.sg

LCP BUILDING PRODUCTS PVT. LTD.

No.6, New No.17, 4th Viswanathapuram Main Road, Kodambakkam, Chennai - 600 024, India

Tel: + 91-44 -298 92772 Fax: +91-44-298 92772 Email: Icpindia@Icpgroup.asia

website: www.lcpindia.com

Photographs of the premises displayed in this Brochure are not to be construed as an endorsement or recommendation by the owners of the premises to LCP and its products.

**LCP SNAPSEAM®** Brochure 08/18 ©2018 LCP Building Products Pte. Ltd. All rights reserved.

ICP SNAPSFAM® Brochure 08 2018 edition

ZINCALUME®, COLORBOND® and Clean COLORBOND® are registered trademarks of BLUESCOPE STEEL LIMITED